

# **TSW200**

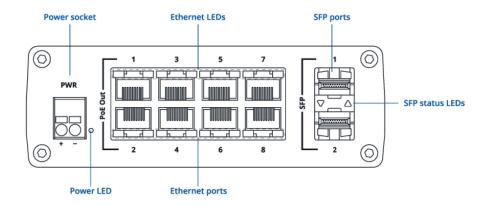
v1.2



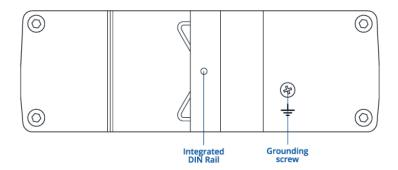


## **HARDWARE**

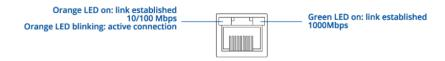
#### **FRONT VIEW**



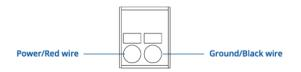
#### **BACK VIEW**



#### **RJ45 LED MEANING**



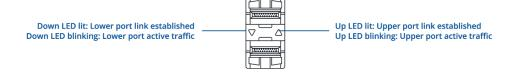
#### **POWER SOCKET PINOUT**







#### **SFP LED MEANING**





# **FEATURES**

Ethernet	Et	he	rn	et
----------	----	----	----	----

ETH	8 x ETH ports, 10/100/1000 Mbps, supports auto MDI/MDIX crossover
Fibre	2 x SFP ports
IEEE 802.3 series standards	802.3i, 802.3u, 802.3ab, 802.3x, 802.3az
INDUSTRIAL PROTOCOLS	
Profinet	Profinet Class A conformance (available with optional order code)
POE OUT	
PoE ports	Port 1 - 8
PoE standards	802.3af and 802.3at Alternative A (From batch 42) 802.3af and 802.3at Alternative B (From batch 1-41)
PoE Max Power per Port (at PSE)	30 W
Total PoE Power Budget (at PSE)	240 W
Performance Specifications	
Bandwidth (Non-blocking)	20 Gbps
Packer buffer	128 KB
MAC address table size	2K entries
Jumbo frame support	9216 bytes
Power	
Connector	2-pin industrial DC power socket
Input voltage range	7 – 57 VDC
PoE-out input voltage range	44 – 57 VDC
Power consumption	Idle: 1.81 W / Max: 5.5 W / PoE Max: 245.5 W



# **Physical Interfaces**

Ethernet	8 x RJ45 ports, 10/100/1000 Mbps
Fibre	2 x SFP ports
Status LEDs	1 x Power LED, 16 x ETH status LEDs 2 x SFP status LEDs
Power	1 x 2-pin industrial DC power socket
Other	1 x Grounding screw

## **Physical Specification**

Casing material	Full aluminum housing
Dimensions (W x H x D)	132 x 44.2 x 95.1 mm
Weight	517 g
Mounting options	Integrated DIN rail bracket; wall mount and flat surface (additional kit needed)

# **Operating Environment**

Operating temperature	-40 °C to 75 °C
Operating humidity	5% to 95% non-condensing
Ingress Protection Rating	IP30

# **Regulatory & Type Approvals**

Regulatory	CE, UKCA, CITC, ANRT, FCC, IC, CB
------------	-----------------------------------

# **EMC Emissions & Immunity**

Standards	EN 55032:2015 + A1:2020
	EN 55035:2017 + A11:2020
	EN IEC 61000-3-2:2019 + A1:2021
	EN 61000-3-3:2013 + A1:2019
ESD	EN 61000-4-2:2009
Radiated Immunity	EN IEC 61000-4-3:2020
EFT	EN 61000-4-4:2012
Surge Immunity (AC Mains Power Port)	EN 61000-4-5:2014 + A1:2017
cs	EN 61000-4-6:2014
DIP	EN IEC 61000-4-11:2020





# Safety

**Standards** IEC 62368-1:2018

EN IEC 62368-1:2020+A11:2020



## **ORDERING**

#### **STANDARD PACKAGE\***





- TSW200
- QSG (Quick Start Guide)
- Packaging box

For more information on all available packaging options - please contact us directly.

## **CLASSIFICATION CODES**

**HS Code:** 851762 **HTS:** 8517.62.00

#### **AVAILABLE VERSIONS**

		TSW200000090 / Standard package with UK PSU without connector TSW200000090 / Standard package with UK PSU without connector
TSW200 ***** <b>0</b>	N/A	TSW2000000B0 / Standard package without PSU TSW200000040 / Standard package with EU PSU without connector

#### **Profinet Class A conformance**

## **TSW200 SPATIAL MEASUREMENTS**

<sup>\*</sup>Standard package contents may differ based on standard order codes.



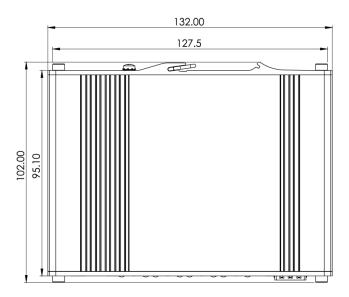
#### **PHYSICAL SPECIFICATION**

Device housing (W x H x D)*	132 x 44.2 x 95.1 mm
Box (W x H x D):	173 x 71 x 148 mm

\*Housing measurements are presented without antenna connectors and screws; for measurements of other device elements look to the sections below.


## **TOP VIEW**

The figure below depicts the measurements of device and its components as seen from the top:



#### **RIGHT VIEW**

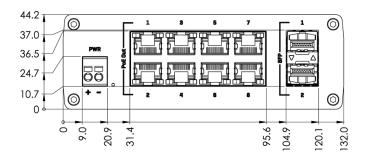
The figure below depicts the measurements of device and its components as seen from the right side:





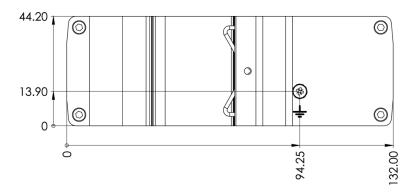
## **FRONT VIEW**

The figure below depicts the measurements of device and its components as seen from the front panel side:



#### **REAR VIEW**

The figure below depicts the measurements of device and its components as seen from the back panel side:





## MOUNTING SPACE REQUIREMENTS

The figure below depicts an approximation of the device's dimensions when cables and antennas are attached:

